


Municipio Snapshot

2004/2005

Characteristics of Children and Youth in Puerto Rico, by Municipio*

Toa Alta



13,491 and higher 10,467 to 13,490 6,925 to 10,466 6,924 and lower No data available

Total Population Under Age 18 in Puerto Rico, 2000¹

Socioeconomic Indicators

Total Population ²	Number	%	Definition: Total population is the number of people from all ages, male and female, living in a specific geographical area.	
Toa Alta	75,095	2%		
Puerto Rico	3,865,280	100%		
Estimated Population Under			Definition: Estimated population under 18 is the number of people under 18	
Age 18 ²	Number	%	years of age living in a specific geographical area.	
Toa Alta	22,465	30%		
Puerto Rico	1,029,105	27%		
Births, by Mother's Place of			Definition: Births by mother's place of residence is the number of live births	
Residence ³	Number	%	from mothers residing in a specific location.	
Toa Alta	941	2%		
Puerto Rico	51,119	100%		
Children in Single-Parent			Definition: Children in single-parent families includes the percentage of	
Families ²	Number	%	children under age 18 who live with their own single parent, either in a fam or subfamily. In this definition, single-parent families may include cohabiting couples and do not include children living with stepparents.	
Toa Alta	8,274	38%		
Puerto Rico	430,000	46%		
Female Headed Households ²	Number	%	Definition: The number or share of families with their own children under 18 years of age living in the household, headed by a female without a spouse present in the home. "Own children" includes never-married persons under	
Toa Alta	5,666	29%	age 18 who are the sons or daughters of the heads of the household. T heads' stepchildren and adopted children are also counted as "own children	
Puerto Rico	295,495	36%		
Children Below the Poverty Line ²	Number	%	Definition: The number or share of people under 18 years of age, regardless of marital status, who are related to the head of the household. It does not include the head's spouse or foster children, regardless of age. The federal poverty definition consists of a series of thresholds based on family size and composition. In 2005, the poverty threshold for a family of two adults and two children was \$19,806. Poverty status is not determined for people in military barracks or institutional quarters, or for unrelated individuals under the age of 15 (such as foster children).	
Toa Alta	9,098	40%		
Puerto Rico	544,000	55%		

^{*} The production of this profile was made possible by funding from the Annie E. Casey Foundation, through its support of NCLR's KIDS COUNT Puerto Rico Project. The contents are the sole responsibility of NCLR, and do not necessarily reflect the opinions of NCLR's funding sources.

Children's Health

Low Birth Weight Babies, by Mother's Place of Residence ³	Number	%
Toa Alta	103	10.9%
Puerto Rico	5,858	11.4%
Infant Mortality Rate ³	Number	Rate
Toa Alta	6	6.3
Puerto Rico	411	8.0
Child Mortality Rate ³	Number	Rate
Toa Alta	4	22
Puerto Rico	141	17

Definition: The number or share of live births weighing less than 2,500 grams (5.5 pounds). The data are reported by place of mother's residence, not place of birth. Each year there is a small number of births in which the weight of the newborn is not recorded, and births of unknown weight are not included in these calculations.

Definition: Infant deaths is the number of deaths occurring to infants under one year of age. Infant mortality rate is the number of deaths occurring to infants under one year of age, per 1,000 live births. The data are reported by mother's place of residence, not place of death.

Definition: Child deaths is the number of deaths to children between the ages of 1 and 14, from all causes. Child mortality rate is the number of deaths to children between the ages of 1 and 14, from all causes, per 100,000 children in this age range. The data are reported by place of residence.

Adolescent Concerns

Teen Birth Rate ³	Number	Rate
Toa Alta	51	30
Puerto Rico	3,654	42
Teen Death Rate ³	Number	Rate
Toa Alta	7	123
Puerto Rico	225	76
Teens that are High School		
Dropouts ²	Number	%
Toa Alta	N/A	N/A
Puerto Rico	25,000	11%
Teens that Are Attending School and Are Not Working ²	Number	%
Toa Alta	N/A	N/A
Puerto Rico	34,000	14%

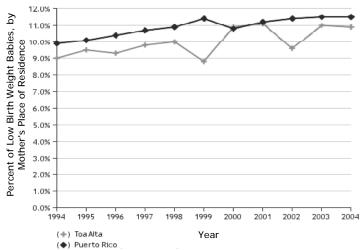
Definition: The number of live births to teenagers between the ages of 15 and 17. Data reflect the mother's place of residence, rather than place of birth. This measure of teenage childbearing focuses on the fertility of all females ages 15 to 17, regardless of marital status. Teen birth rate is the number of births to teenagers between the ages of 15 and 17, per 1,000 females in this age group.

Definition: Teen deaths is the number of deaths from all causes to teens between ages 15 and 19, per 100,000 teens in this age group. The data reported by place of residence, not the place where death occurred.

Definition: The percent of teens that are high school dropouts is the percent of teenagers between ages 16 and 19 who are not enrolled in school and are not high school graduates. Those who have a GED or equivalent are included as high school graduates. The measure used here is defined as a status dropout rate.

Definition: The percent of teens not attending school and not working is the percent of teenagers between ages 16 and 19 who are not enrolled in school (full-time or part-time) and are not employed. This measure is sometimes referred to as " idle teens" or "disconnected youth."

Low Birth Weight Percentage (1994-2004)⁴

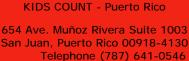


¹U.S. Census Bureau, 2000 United States Census

²U.S. Census Bureau, 2005 Puerto Rico Community Survey

³Census Data and Health Statistics Center, Faculty of Biosocial Sciences and Graduate School of Public Health, Medical Sciences Campus, University of Puerto Rico, San Juan: Puerto Rico, October 6, 2008. ⁴CLIKS: Community-Level Information on Kids, http:kidscount.nclr.org/ (line graph for *municipio* data; accessed October 29, 2008).





Fax (787) 641-0545
Email nclr-pr@nclr.org
or visit: http://kidscount.nclr.org



